

#### **MATERIALS**

#### Extractor

Molded in Glass Filled (30%) 6/6 or Type 6 Nylon.

UL94-V0 parts are self extinguishing to flame. May be used at 121°C (250°F) continuously. Resistant to alkalies, weak acids, and common solvents.

### Assembly Pin

Stainless steel, passivated

#### **COLOR**

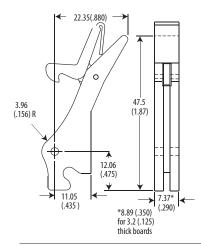
Series 107-70 standard color is black. Other colors available, please contact an Application Engineer with your requirements.

# **HOT STAMPING**

Hot stamp marking service is available. Please contact an Application Engineer with your requirements.

## APPLICATION DATA

Two inserter or inserter-extractors are recommended per printed circuit board taller than 127 (5) in height.



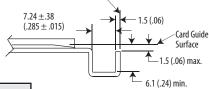
Units: mm (in) Unless otherwise specified:  $.xx \pm .25$ ,  $.x \pm .5$ ( $.xxx \pm .010$ ,  $.xx \pm .02$ )

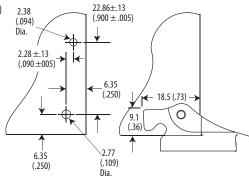
# **Detail of Actuating Surfaces**

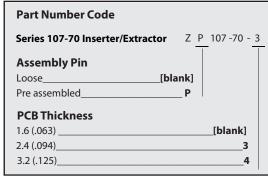
Required on Top and Bottom guide plates

Provides insertion and extraction travel of 8.9 (.35) min.

Nominal position of card edge when seated in connector. The inserter-extractor can move the board an additional 1.3 (.050) if necessary due to the tolerances of the assembly

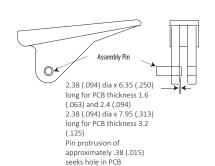






## Part Number Code example: P107-70-3

Series 107-70 extractor, with pre-started assembly pin, for PCB thickness of 2.4 (.094)



### **ASSEMBLY PIN**

Option to be pre-started for:

- Faster and easier installation of the extractor to the PCB
- Eliminates the need for special tools or equipment and set up time.
- Eliminates loss of loose assembly pins If the "P" option is not selected, the extractors and the pins will be packaged seperately.